


IHI SUPER SQUARE PARKING SYSTEM



Space OPTIMIZATION

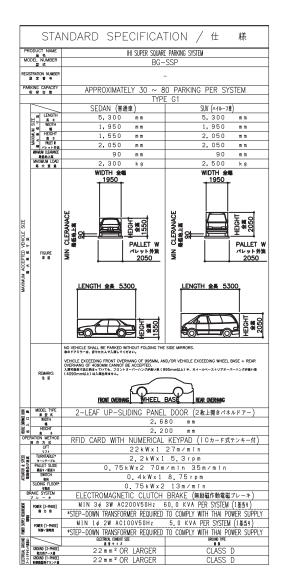
Minimum space required for cars to manoeuvre around, Maximum parking space in constraint area.

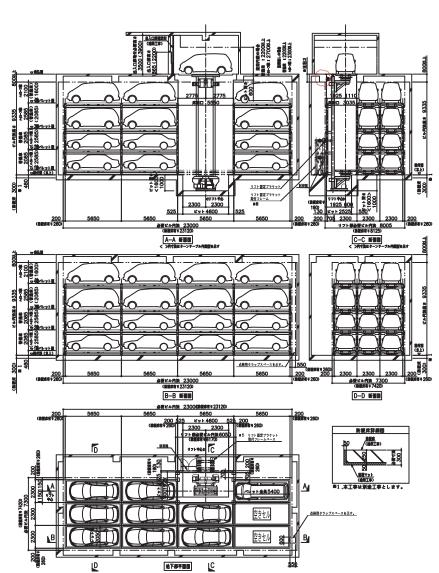
UNIVERSAL Design-Compatible
IHI Flat Pallet as a standard feature means the
Parking System is accessible with wheel chairs.

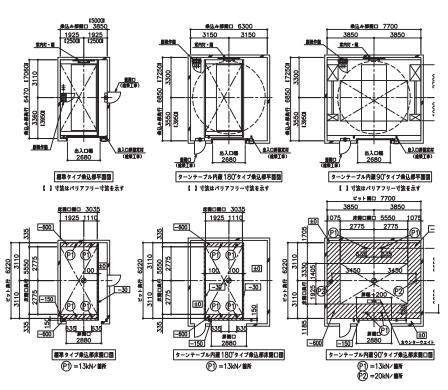
Lessened Waiting Time With use of algorithmic route calculation, the system

can instantly configure shortest route to the lift.











*DIMENSIONS STATED ABOVE ARE NOT TO SCALE; FOR FURTHER DETAIL, PLEASE CONTACT IHI' S SALES REPRESENTATIVES.

